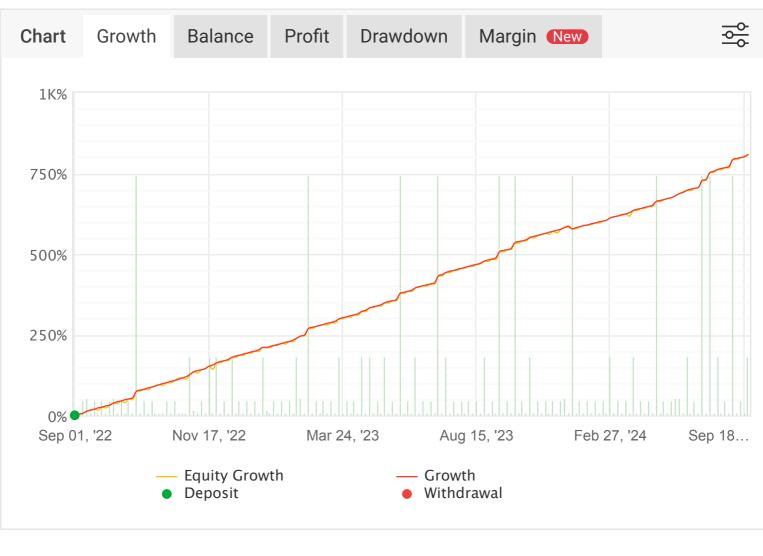
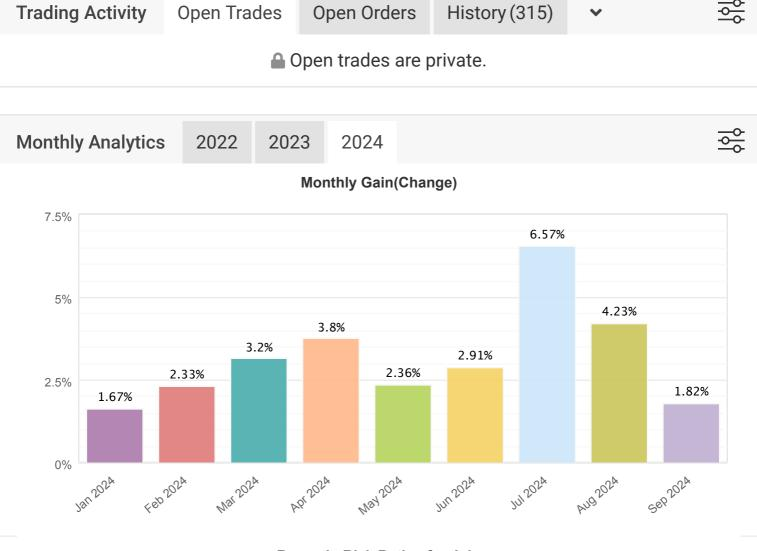
| fx                   |                   |                       |                          | ¢       | Ø       |             |                       |
|----------------------|-------------------|-----------------------|--------------------------|---------|---------|-------------|-----------------------|
|                      |                   |                       |                          |         |         |             |                       |
| Home > mralgotra     | dingclub > Hc     | orizon Pro EURUS      | D 2022                   |         |         |             |                       |
|                      | Discuss           | S                     |                          | + V     | /atch   |             |                       |
|                      |                   | Cus                   | stom Analysis            |         |         |             |                       |
|                      |                   |                       | Сору                     |         |         |             |                       |
| Horizon              | Pro EU            | RUSD 20               | 22                       |         |         |             |                       |
| 🔔 mralgotrad         | <u>dingclub</u> R | eal (USD), <u>EXN</u> | <u>ESS</u> , Technical , | Automat | ed , Me | taTrade     | r 4                   |
| Track reco           | rd < Tra          | ading privileges      | Live update              |         | ashbac  | k           |                       |
| Info Stats           | General           |                       |                          |         |         |             |                       |
| Gain :               |                   |                       |                          |         |         | +8          | <mark>808.61</mark> % |
| Abs. Gain:           |                   |                       |                          |         |         | +8          | 308.56%               |
| Daily                |                   |                       |                          |         |         |             | 0.29%                 |
| Monthly:             |                   |                       |                          |         |         |             | 9.22%                 |
| Drawdown:            |                   |                       |                          |         |         |             | 34.09%                |
| Balance:             |                   |                       |                          |         |         |             | 3,629.27              |
| Equity:              |                   |                       |                          |         |         | 9.97%) \$13 |                       |
| Highest:             |                   |                       |                          |         | (S      | ep 20) \$13 |                       |
| Profit:<br>Interest: |                   |                       |                          |         |         |             | 2,129.18<br>\$966.35  |
|                      |                   |                       |                          |         |         |             |                       |
| Deposits:            |                   |                       |                          |         |         | ŞĨ          | 1,500.00<br>موريف     |
| Withdrawals:         |                   |                       |                          |         |         |             | \$0.00                |
| Updated              |                   |                       |                          |         |         | 4 minu      | utes ago              |
| Tracking             |                   |                       |                          |         |         |             | 9                     |
|                      |                   |                       |                          |         |         |             |                       |



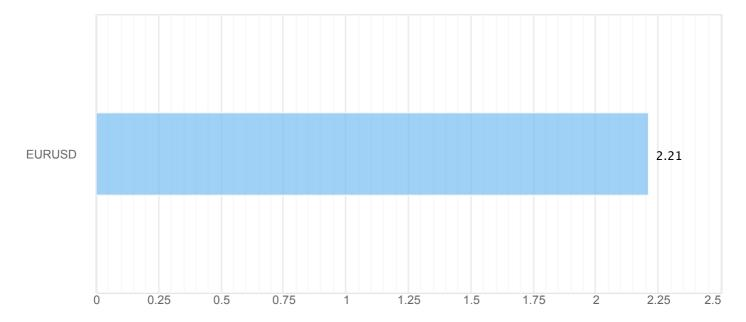
| Trading | Periods | Goals | Browser |
|---------|---------|-------|---------|

| •          | Gain (Difference)      | Profit (Difference)         | Pips (Difference)      | Win% (Difference) | Trades |
|------------|------------------------|-----------------------------|------------------------|-------------------|--------|
| Today      | +0.00% ( - )           | \$0.00 ( - )                | +0.0 ( - )             | 0% ( - )          | (      |
| This Week  | <b>+0.00%</b> (-1.15%) | \$0.00 (-\$154.43)          | <b>+0.0</b> (-11.1)    | 0% (-50%)         | (      |
| This Month | +1.82% (-2.41%)        | <b>\$243.68</b> (-\$300.01) | <b>+74.4</b> (+191.8)  | <b>57%</b> (+12%) | 5      |
| This Year  | +32.78% (-87.93%)      | \$3,364.64 (-\$2,249.28)    | <b>+477.4</b> (+192.5) | 57% (0%)          | 82     |

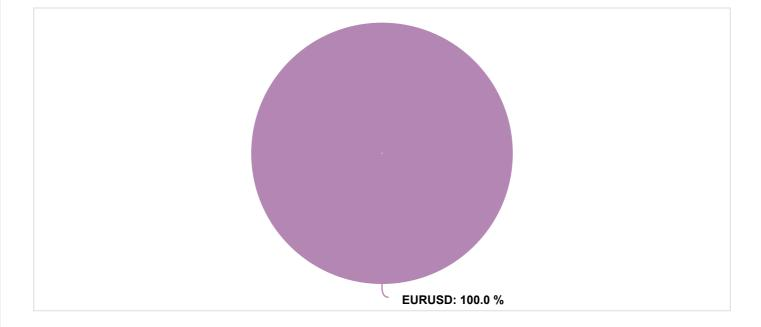
| Advanced Statistics    | Trades | Summary | Hourly | Daily | Risk of Ruin | ~           |
|------------------------|--------|---------|--------|-------|--------------|-------------|
| Trades:                |        |         |        |       |              | 313         |
| Profitability:         |        |         |        |       |              |             |
| Pips:                  |        |         |        |       |              | 1,690.4     |
| Average Win:           |        |         |        |       | 55.85 pips / | /\$123.83   |
| Average Loss:          |        |         |        |       | -67.51 pips  | / -\$84.21  |
| Lots :                 |        |         |        |       |              | 120.40      |
| Commissions:           |        |         |        |       |              | \$0.00      |
| Longs Won:             |        |         |        |       | (92/         | 154) 59%    |
| Shorts Won:            |        |         |        |       | (93/         | 159) 58%    |
| Best Trade (\$):       |        |         |        |       | (Oct 11)     | 1,084.16    |
| Worst Trade (\$):      |        |         |        |       | (Apr 17      | ) -435.17   |
| Best Trade (Pips):     |        |         |        |       | (Sep         | 05) 85.0    |
| Worst Trade (Pips):    |        |         |        |       | (Oct 1       | 1) -215.2   |
| Avg. Trade Length:     |        |         |        |       |              | 3d          |
| Profit Factor:         |        |         |        |       |              | 2.13        |
| Standard Deviation:    |        |         |        |       |              | \$173.837   |
| Sharpe Ratio           |        |         |        |       |              | 0.02        |
| Z-Score (Probability): |        |         |        |       | -16.26       | (99.99%)    |
| Expectancy             |        |         |        |       | 5.4 Pips     | s / \$38.75 |
| AHPR:                  |        |         |        |       |              | 0.81%       |
| GHPR:                  |        |         |        |       |              | 0.71%       |
|                        |        |         |        |       |              |             |



Reward : Risk Ratios for July.




## Currencies popularity for July.



## Average holding time for July.



**Open a Forex account** 



Tools Economic Calendar Market Hours Interest Rates Holidays Calendar Forex Market Forex Volatility Forex Correlation Forex News Forex Analysis COT Data Liquidity Forex Calculators Forex Heat Map Indicators Heatmap Community Community

Systems Most Popular Systems Strategies Contests Forex Charts Forex Sentiment Sentiment Indicator

| Reviews                 | Brokers                             |
|-------------------------|-------------------------------------|
| Brokers                 | Forex Spreads                       |
| Prop Trading Firms      | Forex Broker Quotes                 |
| VPS Services            | Forex Broker Swaps                  |
| Signal Providers        | Forex Broker Volume                 |
| EA Programming Services | Forex Broker Promotions Broker News |
| Affiliate Programs      |                                     |
| PAMM Broker Services    |                                     |
| Rebate Program Services |                                     |


| Platform           |  |
|--------------------|--|
| Widgets            |  |
| Features           |  |
| API                |  |
| RSS                |  |
| Stock Portfolio    |  |
| Affiliate Software |  |
| Advanced Charts    |  |

**Trading Platforms** 

**Crypto Exchanges** 

**Expert Advisors** 

Support FAQ Help Contact Us Report a Bug! About Blog



© 2024 Myfxbook Ltd. All Rights Reserved.

 $\mathbf{X}$ 

HIGH RISK WARNING: Foreign exchange trading carries a high level of risk that may not be suitable for all investors. Leverage creates additional risk and loss exposure. Before you decide to trade foreign exchange, carefully consider your investment objectives, experience level, and risk tolerance. You could lose some or all of your initial investment. Do not invest money that you cannot afford to lose. Educate yourself on the risks associated with foreign exchange trading, and seek advice from an independent financial or tax advisor if you have any questions. Any data and information is provided 'as is' solely for informational purposes, and is not intended for trading purposes or advice. Past performance is not indicative of future results.